

## MINOR MESSAGE no. 9

Heater valve replacement by Peter & Teresa Baddeley

Hello from
Gloucestershire!
You might recall we
joined N. Wilts MMOC
last year and had a
great day with you all
at Crofton. We've been
very busy building
raised beds for all the
veg that is becoming
difficult to source at
the supermarkets. But
we did find time



yesterday to fire up our 1968 convertible and do one small job. We purchased REH 840F three years ago. An excellent car but all the aluminium cooling system parts were seriously corroded. At that time only the earlier knurled wheel heater take-off was available. Neither ESM nor Bull Motif supplied a reliable cable-operated type. Just before lockdown I managed to purchase the re-modelled heater take-off valve from ESM. This should have been a quick and easy job but it took over an hour! Mrs B helped and learnt a few new phrases!

- 1. The old valve in situ. Easy to remove and managed to save & reuse most of the coolant.
- 2. The new valve with included gasket (green), spare gasket and cable grip screw (NB this is a separate order item).






3. I 'm never sure whether to treat paper gaskets - a thin smear of petroleum jelly just in case.




4. First mistake! The new gasket is not entirely symmetrical. The slightly thicker edge should be toward the front.



5. On OK but needed to be wiggled fairly forcibly down the studs. Getting the port/passenger side washer and nut on was an absolute fiddle. It's covered by the valve mechanism and therefore socket proof. I had no ratchet spanner and had to use a 7/16 AF open ended, turning over to grip the nuts 12 times for every turn. What a pain!




6. Nuts finally on and a pleasure to refit the hose - after freshening up the end by removing a couple of centimetres.



7. Cable fixed using replacement grip but a second mistake. Can you spot it? Started her up but choke cable seemed surprisingly stiff.



8. That's it. Choke cable should go over the heater hose, not be squashed under!



All fine now - just need the lock down lifting a little and a nice fine but cold day to go for a run.

Peter and Teresa Baddeley